

Quality Access Doors- FAST!

APPLICATION

Designed for interior and exterior applications that require an access opening that will blend in with the surrounding floor material

FEATURES

- Recessed 1/8" to accommodate carpeting and vinyl tile.
- Door panel is equipped with a flush aluminum drop handle and an automatic hold open arm

SPECIFICATIONS

MATERIAL: Aluminum door and frame

DOOR: 1/4" smooth aluminum plate reinforced for live load of 150 lb/sq. ft. Extruded edging is welded to door panel, providing a 1/8" recess

FRAME: Angle frame fabricated from aluminum extrusion with integral 1" anchor flange on three sides and welded anchor straps on the hinge side

HINGE: Extruded aluminum hinges are welded to inside of door panel and pivot on stainless steel pins. Hold open arm with red Vinyl grip allow automatic opening

OPENING DEVICE: Door panel to open to 90 degrees, locking door in open position, and allowing for easy control when closing door panel. Stainless steel torsion bars provide lift assistance. Available with electrical actuators, operated by wall mounted push button switch, and remote control

STANDARD LATCH: Stainless steel slamlock with a fixed inside handle, removable outside handle, and removable threaded plug

FINISH: Mill finish with bituminous coating applied to exterior of frame

For a complete list of options visit www.BestAccessDoors.com

Scan 🖥 or 🖑 Click



To view Pricing and Additional Product Info.

SUBMITTAL/TECHNICAL DATA SHEET

SKU: BA-FT-8040 FLOOR DOOR

RECESSED 1/8" FOR VINYL TILE/CARPET



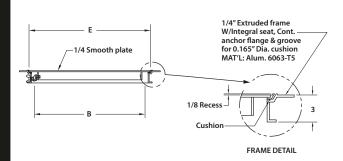
■ DIMENSIONS AND APPEARANCE

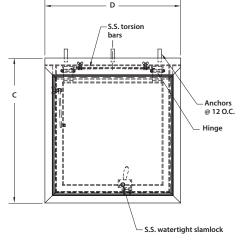
>> CLICK TO VIEW ADDITIONAL DETAILS AND PRICING <<

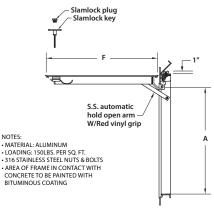
DOOR SI	ZE W x H	WEIGHT		
INCHES	(MM)	LBS	KG	
24 x 24	(609 x 609)	25	11	
24 x 30	(609 x 762)	54	24	
24 x 36	(609 x 914)	62	28	
30 x 30	(762 x 762)	74	33	
30 x 36	(762 x 914)	82	37	
36 x 36	(914 x 914)	85	38	
42 x 42	(1066 x 1066)	90	40	
*48 x 48	(1220 x 1220)	155	71	
*48 x 72	(1220 x 1829)	220	100	
*60 x 60	(1524 x 1524)	225	102	

* DOUBLE LEAF For detailed specifications see submittal sheet

MANUFACTURED BY ACUDOR







■ PROJECT DATA

Custom Sizes Available - Fast!

PROJECT NAME:	QTY	W	Н	OPTIONS		
ARCHITECT:						
DEALER:						
CONTRACTOR:						
LOCATION:	SPECIAL INSTRUCTIONS:					
DATE:						
TAGGING INSTRUCTIONS:	SUBMITTAL APPROVAL : (signature or stamp)					



TELEPHONE: 1-800-483-0823 FAX:

1-888-828-6021



228 PARK AVE. S. #76520 NEW YORK, NY, 10003



WEBSITE:

www.BestAccessDoors.com

E-MAIL: info@bestaccessdoors.com

SUBMITTAL



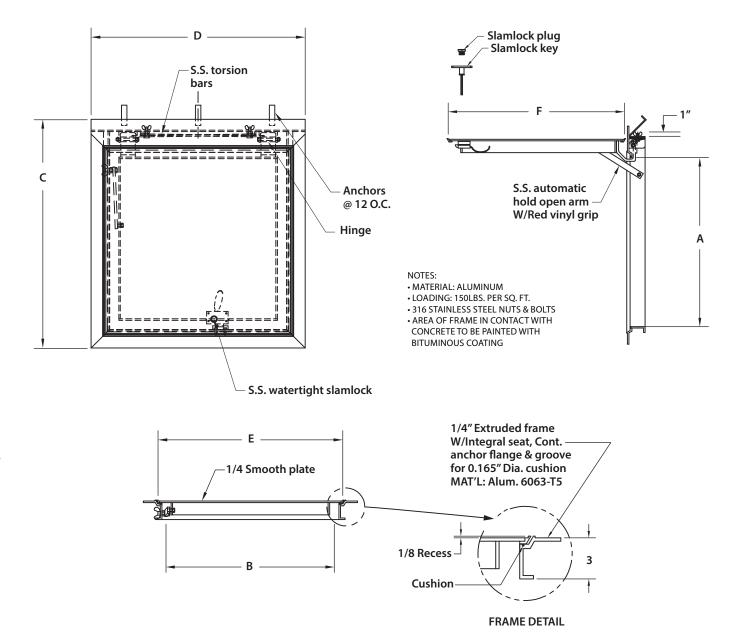




BA-FT-8040

1/8" RECESSED FOR VINYL TILE/CARPET - SINGLE LEAF

NOMINAL SIZE CLEAR OPENING		OVERALL SIZE		RECEIVING	WEIGHT		
inches (mm)	Α	В	С	D	Е	F	lbs. (kg)
24 x 24 (609 x 609)	22.75 (578)	22.75 (578)	31.125 (793)	28.75 (730)	24.00 (609)	24.00 (609)	25 (11)
24 x 30 (609 x 762)	22.75 (578)	28.75 (730)	31.125 (793)	34.75 (882)	30.00 (762)	24.00 (609)	54 (24)
24 x 36 (609 x 914)	22.75 (578)	34.75 (882)	31.125 (793)	40.75 (1035)	36.00 (914)	24.00 (609)	62 (28)
30 x 30 (762 x 762)	28.75 (730)	28.75 (730)	37.125 (942)	34.75 (882)	30.00 (762)	30.00 (762)	74 (33)
30 x 36 (762 x 914)	28.75 (730)	34.75 (882)	37.125 (942)	40.75 (1035)	36.00 (914)	30.00 (762)	82 (37)
36 x 36 (914 x 914)	34.75 (882)	34.75 (882)	43.125 (1092)	40.75 (1035)	36.00 (914)	36.00 (914)	85 (38)
42 x 42 (1066 x 1066)	40.75 (1035)	40.75 (1035)	49.125 (1247)	46.75 (1187)	42.00 (1066)	42.00 (1066)	90 (40)



SUBMITTAL



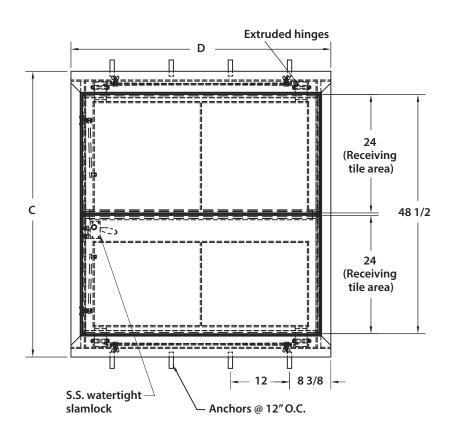


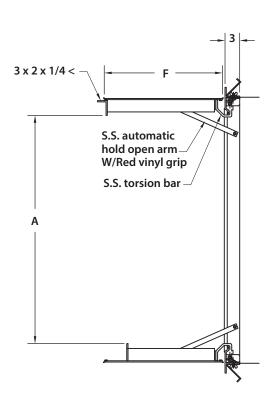


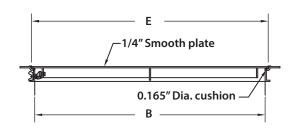
BA-FT-8040

1/8" RECESSED FOR VINYL TILE/CARPET - DOUBLE LEAF

NOMINAL SIZE	CLEAR OPENING		OVERALL SIZE		RECEIVING	WEIGHT	
inches (mm)	Α	В	С	D	E	F	lbs. (kg)
48 x 48 (1220 x 1220)	47 (1193)	46.75 (1187)	58.00 (1473)	52.75 (1339)	48.00 (1220)	24.00 (609)	155 (71)
48 x 72 (1220 x 1829)	69 (1752)	46.75 (1187)	81.50 (2070)	52.75 (1339)	48.00 (1220)	35.75 (908)	220 (100)
60 x 60 (1524 x 1524)	59 (1498)	58.75 (1492)	70.00 (1778)	64.75 (1644)	60.00 (1524)	30.00 (762)	225 (102)

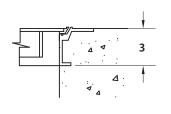






NOTES:

- MATERIAL: ALUMINUM
- LOADING: 150LBS. PER SQ. FT.316 STAINLESS STEEL NUTS & BOLTS
- AREA OF FRAME IN CONTACT WITH CONCRETE TO BE PAINTED WITH BITUMINOUS COATING



FRAME DETAIL