

Quality Access Doors- FAST!

DESCRIPTIONS

The WB MAP-1850 Plastic Access Door is designed for walls and ceilings. High impact styrene plastic with U.V. stabilizers will not fade or corrode. Door is completely removable from the frame and fits tightly with snap latches. White finish, with textured exposed surfaces, can be left as is or painted to match the surrounding areas. Easy to install by applying caulking adhesive to the back of the frame and pressing into place.

SPECIFICATION

DOOR AND TRIM: 1/8" high impact styrene plastic with U.V. stabilizers Flush to frame — rounded safety corners, one piece outside flange with 3/4" deep mounting frame.

HINGE: Concealed.

LATCHES: Snap latches allow door to fit tightly within frame.

FINISH: White, with textured exposed surfaces, paintable surface.

For a complete list of options visit www.BestAccessDoors.com

Scan or ÖClick



To view Pricing and Additional Product Info.

SUBMITTAL/TECHNICAL DATA SHEET

SKU: BA-MAP

HINGED FLUSH NON-RATED PLASTIC ACCESS DOOR

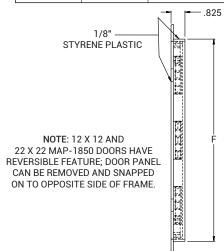


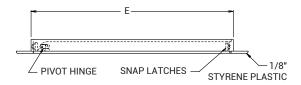
■ DIMENSIONS AND APPEARANCE

>> CLICK TO VIEW ADDITIONAL DETAILS AND PRICING <<

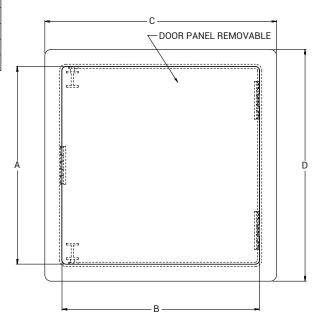
STANDARD SIZES:

<u> </u>							
MODEL NO.	DOOR SIZE (W X H)	WALL OPENING					
MAP 1850	4 X 6	4 1/4 X 6 1/4					
MAP 1850	6 X 9	6 1/4 X 9 1/4					
MAP 1850	8 X 8	8 1/4 X 8 1/4					
MAP 1850	12 X 12	12 1/4 X 12 1/4					
MAP 1850	14 X 14	14 1/4 X 14 1/4					
MAP 1850	14 X 29	14 1/4 X 29 1/4					
MAP 1850	18 X 18	18 1/4 X 18 1/4					
MAP 1850	22 X 22	22 1/4 X 22 1/4					
MAP 1850	24 X 24	24 1/4 X 24 1/4					





FRONT ELEVATION



PROJECT DATA

Custom Sizes Available - Fast!

	PROJECT NAME :	QTY	W	Н	OPTIONS	
	ARCHITECT:					
2	DEALER:					
	CONTRACTOR:					
	LOCATION:	SPECIAL INSTRUCTIONS:				
	DATE:					
	TAGGING INSTRUCTIONS:	SUBMITTAL APPROVAL : (signature or stamp)				

٤.

TELEPHONE: 1-800-483-0823 FAX:

1-888-828-6021



228 PARK AVE. S. #76520 NEW YORK, NY, 10003



WEBSITE: www.BestAccessDoors.com

E-MAIL: info@bestaccessdoors.com