

Quality Access Doors- FAST!

APPLICATION

Acudor Smoke Vents are designed to provide an economical solution for fire ventilation. These UL-Listed, automatic Smoke Vents provide invaluable assistance to firefighters by evacuating deadly smoke, heat, and gases from a burning building

FEATURES

- 14 gauge G90 Galvanized Steel
- 12" high insulated curb
- · High performance gas springs
- Inside and Outside manual release
- UL Listed Fusible or McCabe Resettable Links

OPTIONAL FEATURES

- Curb mount or Metal Building Flange
- Double-Dome Co-Polyester lids for daylighting
- Louvered curb for ventilation

SPECIFICATIONS

COVER: Double-skin construction ("in box type design") with 1" cellulose insulation and a continuous EPDM foam weather/draft seal gasket that is attached to the inside of cover to provide a flush, tight fit. Designed to support a live load of 40lbs./sq. ft., the cover is 14 gauge galvanized steel with a 22 gauge galvanized steel inside liner.

CURB: 14 gauge galvanized steel with 1" thick fiberboard roof insulation at curb exterior. Curb is 12" high, with 3.375" wide bottom flange and pre-drilled mounting holes.

HINGE: Heavy duty galvanized steel / aluminum pintle hinges with 3/8" pin

OPENING: Gas spring operators allow cover to open and close with ease. Inside and outside release allows for manual lid operation.

DOOR LATCH: Self latching Slam Latch. Supplied standard with 165° UL Listed Fusible Link. Resettable McCabe link

FINISH: Galvanized Steel: baked on polyester enamel paint

For a complete list of options visit www.BestAccessDoors.com





To view Pricing and Additional Product Info.

SUBMITTAL/TECHNICAL DATA SHEET

SKU: BA-SVG-DL

GALVANIZED UL LISTED SMOKE VENT

DOUBLE LEAF

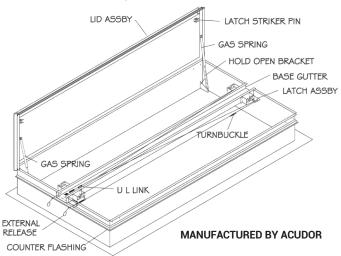


■ DIMENSIONS AND APPEARANCE

>> CLICK TO VIEW ADDITIONAL DETAILS AND PRICING <<

CURB ID L&W	WEIGHT	
INCHES (MM)	LBS	KG
48 x 48 (1219 x 1219)	180	82
48 x 72 (1219 x 1219)	230	104
48 x 90 (1219 x 1219)	240	109
48 x 96 (1219 x 1219)	250	113
60 x 60 (1219 x 1219)	235	106
60 x 72 (1219 x 1219)	240	109
60 x 90 (1219 x 1219)	300	136
60 x 96 (1219 x 1219)	310	141
	INCHES (MM) 48 x 48 (1219 x 1219) 48 x 72 (1219 x 1219) 48 x 90 (1219 x 1219) 48 x 96 (1219 x 1219) 60 x 60 (1219 x 1219) 60 x 72 (1219 x 1219) 60 x 90 (1219 x 1219)	INCHES (MM) LBS 48 x 48 (1219 x 1219) 180 48 x 72 (1219 x 1219) 230 48 x 90 (1219 x 1219) 240 48 x 96 (1219 x 1219) 250 60 x 60 (1219 x 1219) 235 60 x 72 (1219 x 1219) 240 60 x 90 (1219 x 1219) 300

For detailed specifications see submittal sheet



PROJECT DATA

Custom Sizes Available - Fast!

	PROJECT NAME:	QTY	W	Н	OPTIONS	
	ARCHITECT:					
2	DEALER:					
	CONTRACTOR:					
	LOCATION:	SPECIAL INSTRUCTIONS:				
	DATE:					
	TAGGING INSTRUCTIONS:	SUBMITTAL APPROVAL : (signature or stamp)				



TELEPHONE: 1-800-483-0823 FAX:

1-888-828-6021



228 PARK AVE. S. #76520 NEW YORK, NY, 10003



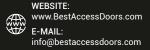
WEBSITE: www.BestAccessDoors.com

info@bestaccessdoors.com







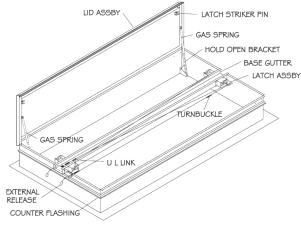


BA-SVG-DL

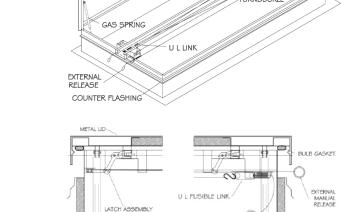
Quality Access Doors- FAST

UL LISTED SMOKE VENT GALVANIZED

QTY	OPENING WIDTH 'W'	OPENING LENGTH 'L'	QTY	OPENING WIDTH 'W'	OPENING LENGTH 'L'
	48" (1219mm)	48" (1219mm)		60" (1524mm)	60" (1524mm)
	48" (1219mm)	72" (1829mm)		60" (1524mm)	72" (1829mm)
	48" (1219mm)	90" (2286mm)		60" (1524mm)	90" (2286mm)
	48" (1219mm)	96" (2286mm)		60" (1524mm)	96" (2438mm)



INTERNAL MANUAL RELEASE



INSIDE CURB DIM

-1-1/2" WOOD CURE

SPECIFICATIONS:

- Fully Welded & Assembled Aluminum Curb
- 4" x 4" x 3/16" Galvanized Steel OSHA Compliant Safety Screen Option
- · Base options include self flashing, curb mount and metal building
- 1" Rigid Insulation R7.2
- Full perimeter EPDM bulb gaskets
- Lids open against a 10 PSF live load
- · Lid uplift rating 30 PSF
- Hinges and latches 12 gauge
- · Latches rated for 90 PSF uplift
- UL listed fusible or McCabe resettable links
- Inside and outside manual releases
- High performance gas springs with hold open

